



#### **TECHNICAL DATA SHEET**

## **PEWCP1015**

The PEWCP1015 is a WR-75 Directional Broadwall waveguide coupler that operates in the frequency range of 10 to 15 GHz. This Waveguide component has a typical VSWR of 1.05:1. These designs are made of painted copper alloy and incorporate a broad wall configuration that result in a mid-band nominal coupling value of 10, 20, or 30 dB. Common applications for this component would be where power measurements are required within a system for measuring/sampling power or frequency monitoring with minimal signal loss to the main transmission line. Pasternack offers a complete family of waveguide Crossguide and Broadwall couplers that are in-stock and ship same day.

#### **Features**

- Broadwall Waveguide Coupler
- 20 dB Nominal Coupling Level
- 10 GHz to 15 GHz Frequency Range

- Body and Flanges made of Copper Alloy
- Low VSWR

#### **Applications**

- Test Benches
- RadarSatellite

- Microwave Radio
- Attenuation Measurements
- Power Measurements

Source Leveling

#### Electrical Specifications (Values at 25°C, sea level)

Description	Minimum	Typical	Maximum	Units
Frequency Range	10		15	GHz
Directivity		40		dB
Insertion Loss		0.15		dB
Main Line VSWR		1.05:1		
Nominal Coupling Level		20		dB

#### **Mechanical Specifications**

#### Size

 Length
 15 in [381 mm]

 Height
 3.25 in [82.55 mm]

 Weight
 1.588 lbs [720.3 g]

Click the following link (or enter part number in "SEARCH" on website) to obtain additional part information including price, inventory and certifications: WR-75 20 dB Directional Waveguide Broadwall Coupler, Square Cover Flange, E-Plane Coupled Port, 10 GHz to 15 GHz PEWCP1015

Pasternack Enterprises, Inc. • P.O. Box 16759, Irvine, CA 92623 **Phone:** (866) 727-8376 or (949) 261-1920 • **Fax:** (949) 261-7451

Sales@Pasternack.com • Techsupport@Pasternack.com





### **TECHNICAL DATA SHEET**

**PEWCP1015** 

Configuration

Design Directional E-Plane Broadwall Size WR-75

Square Cover	Square Cover	Square Cover
Copper Alloy	Copper Alloy	Copper Alloy
Silver	Silver	Silver
	Copper Alloy	Copper Alloy Copper Alloy

Compliance Certifications (visit www.Pasternack.com for current document)

RoHS Compliant

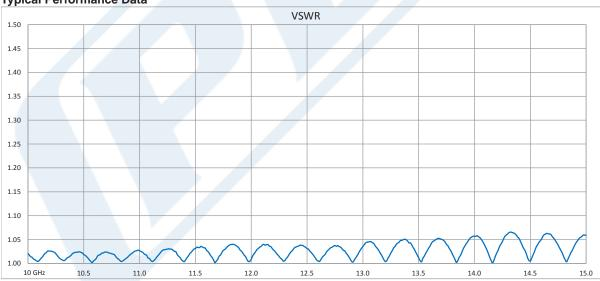
REACH Compliant 12/17/2015

#### **Plotted and Other Data**

Notes:

· Values at 25 °C, sea level

#### **Typical Performance Data**



Click the following link (or enter part number in "SEARCH" on website) to obtain additional part information including price, inventory and certifications: WR-75 20 dB Directional Waveguide Broadwall Coupler, Square Cover Flange, E-Plane Coupled Port, 10 GHz to 15 GHz PEWCP1015

Pasternack Enterprises, Inc. • P.O. Box 16759, Irvine, CA 92623 **Phone:** (866) 727-8376 or (949) 261-1920 • **Fax:** (949) 261-7451

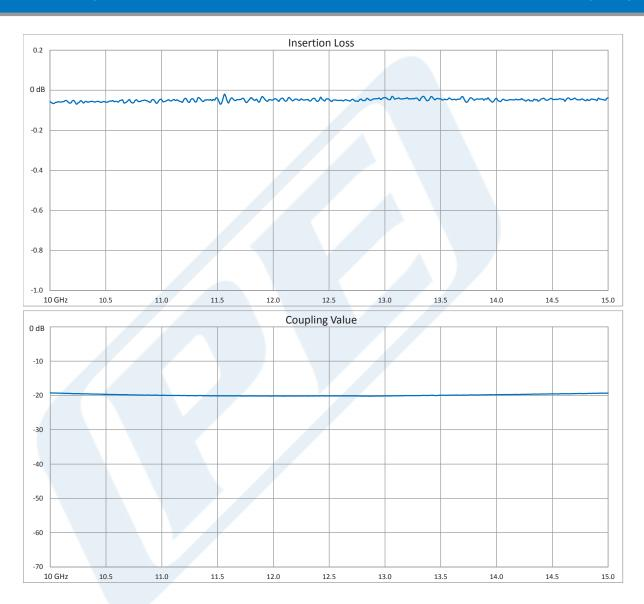
Sales@Pasternack.com • Techsupport@Pasternack.com





### **TECHNICAL DATA SHEET**

### **PEWCP1015**



Click the following link (or enter part number in "SEARCH" on website) to obtain additional part information including price, inventory and certifications: WR-75 20 dB Directional Waveguide Broadwall Coupler, Square Cover Flange, E-Plane Coupled Port, 10 GHz to 15 GHz PEWCP1015

Pasternack Enterprises, Inc. • P.O. Box 16759, Irvine, CA 92623 **Phone:** (866) 727-8376 or (949) 261-1920 • **Fax:** (949) 261-7451

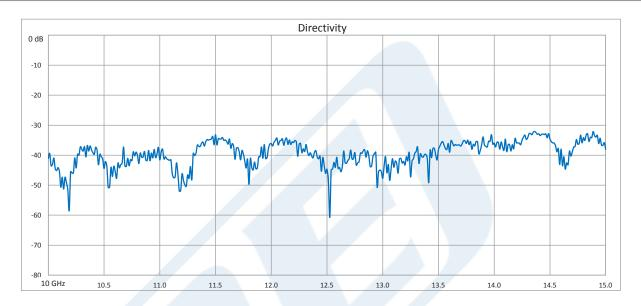
Sales@Pasternack.com • Techsupport@Pasternack.com





#### **TECHNICAL DATA SHEET**

#### **PEWCP1015**



WR-75 20 dB Directional Waveguide Broadwall Coupler, Square Cover Flange, E-Plane Coupled Port, 10 GHz to 15 GHz from Pasternack Enterprises has same day shipment for domestic and International orders. Our RF, microwave and millimeter wave products maintain a 99% availability and are part of the broadest selection in the industry.

Click the following link (or enter part number in "SEARCH" on website) to obtain additional part information including price, inventory and certifications: WR-75 20 dB Directional Waveguide Broadwall Coupler, Square Cover Flange, E-Plane Coupled Port, 10 GHz to 15 GHz PEWCP1015

URL: http://www.pasternack.com/wr-75-20-db-directional-waveguide-broadwall-coupler-square-e-pewcp1015-p.aspx

The information contained in this document is accurate to the best of our knowledge and representative of the part described herein. It may be necessary to make modifications to the part and/or the documentation of the part, in order to implement improvements. Pasternack reserves the right to make such changes as required. Unless otherwise stated, all specifications are nominal. Pasternack does not make any representation or warranty regarding the suitability of the part described herein for any particular purpose, and Pasternack does not assume any liability arising out of the use of any part or documentation.

## **PEWCP1015 CAD Drawing**

WR-75 20 dB Directional Waveguide Broadwall Coupler, Square Cover Flange, E-Plane Coupled Port, 10 GHz to 15 GHz

